Nuclear Energy – "But they blow up!"

John C. Bean

Outline

Tracking atomic Nuclei: What they contain, how that can change, and the energies involved

Nuclear Fission of abundant Uranium 238 vs. rare Uranium 235

Use of "moderators" to slow emitted neutrons => Sustained fission chain reactions

vs. neutron "poisons" vs. neutron "mirrors"

Chain reactions in bombs vs. chain reactions in nuclear reactors

Common "light water" moderated reactors:

Boiling Water Reactors (BWR) vs. Pressurized Water Reactors (PWR)

As opposed to carbon-moderated RBMK reactors

The Accidents:

Three Mile Island / Chernobyl / Fukushima Daiichi

Does massive use of concrete severely undermine nuclear's claim of near zero greenhouse emissions?

(Heavily Revised & Expanded: Summer 2024)

On this website, my sequence of topics has been a bit strange:

I started by trying to explain the basic science behind electrical power

I then described **almost** all of the ways we traditionally produce electrical power

I followed that with descriptions of up-and-coming electrical power technologies

Then, running short of possibilities, I explored a range of exotic long-shot solutions

Only now am I returning to our biggest source of nominally-carbon-free electricity: Nuclear Power

I followed this strange path because I suspect many of you are uneasy about nuclear power

So am I

And I may have a stronger personal reason to be uneasy than you:

Early in my marriage, when my wife and I were hoping for a first child

A nuclear reactor called Three Mile Island blew up

125 miles directly upwind from our home

And we had to decide whether to evacuate my possibly pregnant wife

So yes, I am uneasy about nuclear power, but following the path I've taken you along,
I've reluctantly concluded that greener technologies may not be ready
to have a big enough impact, in a short enough time

This has led me and many others (including major scientific & environmental organizations ¹⁻⁴) to not only ask if we might be able to **live** with nuclear reactors, but if they can improved to the point that we feel **comfortable** living with them

"But they blow up!"

Yes they (or at least three of them) have (sort of) blown up

Leading many to now fear not only similar future explosions,

but also the possibility of a future explosion reaching full nuclear bomb intensity

To address those concerns this note set will explore:

The science & technology of nuclear reactors

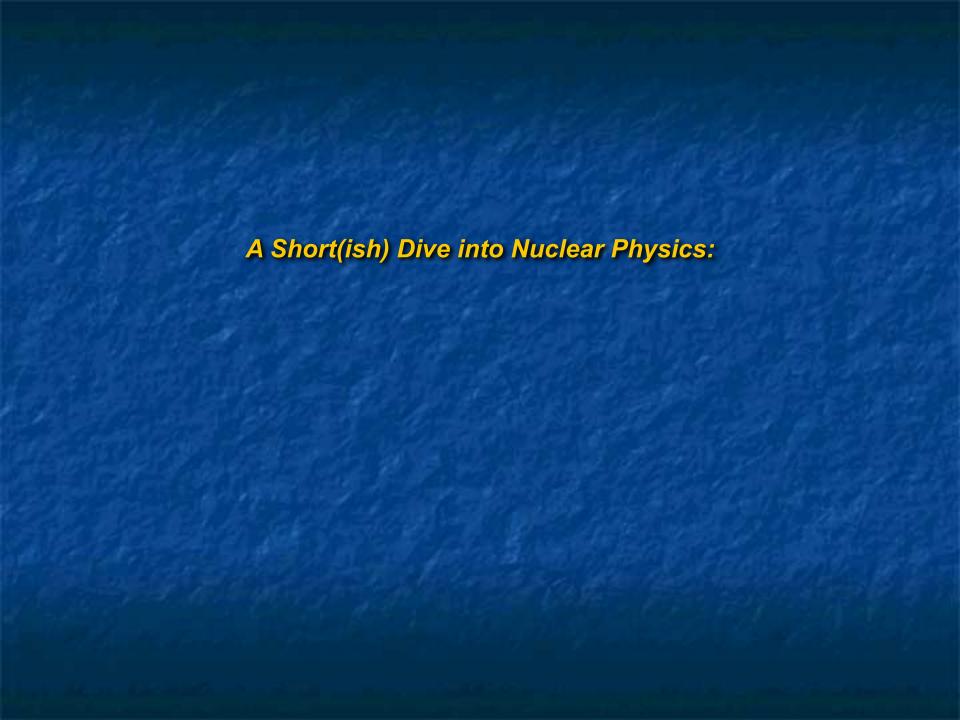
The sometimes similar / sometimes different technology of nuclear-fission "atomic" bombs 1

The history of WWII nuclear atomic bomb development, which provides insights into how "nuclear energy" initiatives can provide cover for nuclear weapons proliferation

This will, however, require a bit of Nuclear Physics background

Which may never have featured in any class you ever attended (and never even surfaced in any class preparing me for an Applied Physics career)

Fortunately, we only need a few concepts PLUS a modest dose of nomenclature and jargon



Twentieth vs. Twenty-First Century Nuclear Physics

Nuclear Physicists of the last fifty years have been obsessed with sub-sub-nuclear particles to which they delight in assigning weird names including:

up / down / top / bottom / strange / charmed quarks, leptons, bosons, gluons, . . . "god"

But Nuclear Reactors and Bombs can be explained by mid-twentieth century Nuclear Physics in which sub-sub-nuclear particles still lurked secretly inside only **two nuclear particles**:

Positive Protons ("p" or •) and Neutral Neutrons ("n" or •)

Which DID, however, already exhibit a couple of weird behaviors:

- They could **transform** into one another via incorporation or emission of negative electrons
 Proton + 1 Electron → 1 Neutron OR 1 Neutron → 1 Proton + 1 Electron
- 2) These transformations DID NOT PRECISELY CONSERVE MASS

Instead, **Einstein's E = mc**² demanded that:

Even minute **Gain of Mass** required HUGE ENERGY INPUT Even minute **Loss of Mass** led to HUGE ENERGY OUTPUT

Nuclear physics requires tracking those protons, neutrons & electrons:

Electron tracking evolved first, when pioneering Chemists realized that inter-atomic bonding was driven by the different number of electrons "belonging" to each type of atom

Which led those Chemists to classify different atoms based on their:

Atomic Number = A lone un-ionized atom's **# of nucleus-surrounding electrons**

But in a lone un-ionized (charge neutral) atom,

the **# of nucleus-surrounding electrons** must equal the **# of nuclear protons** implying **Atomic Number is** also defined by the **# of nuclear protons**

What about charge-less nuclear **neutrons**? Later more daunting science ¹ revealed that:

Nuclei of small, light, common atoms tend to have **# of neutrons** = **# of protons**Less common variants & heavy atoms tend to have **# of neutrons** ≥ **# of protons**However, as neutrons are added, nuclei are held together more weakly,

developing a tendency to spontaneously fall apart (i.e., **radioactively fission**)

Neutron count is buried in a **nucleon count** = # of protons + # of neutrons in a nucleus, used as a leading superscript - making common Hydrogen with a nucleus of 1 proton: ¹H

Applying (and expanding) those definitions for the special case of Carbon:

98.9% of Carbon nuclei have 6 protons (6 p) + 6 neutrons (6 n)

Giving Carbon an atomic number of 6

and a **nucleon count** of 12, as symbolized by ¹²C, or called "Carbon 12"

Atomic Mass CAN be stated in normal MKS gram or kilogram units, but the resulting tiny & complex numbers led instead to the use of Atomic Mass Units (AMU), defined as 1/12 th the mass of a lone 12C atom in its resting energy state

That definition meant (uniquely) that, ¹²C has **exactly**:

Atomic Number = 6

Nucleon Count = 12

Atomic Mass = 12

Why then does the periodic table show Carbon's mass as 12.011 AMU?

Because 1.06% of Carbon nuclei have instead 7 neutrons

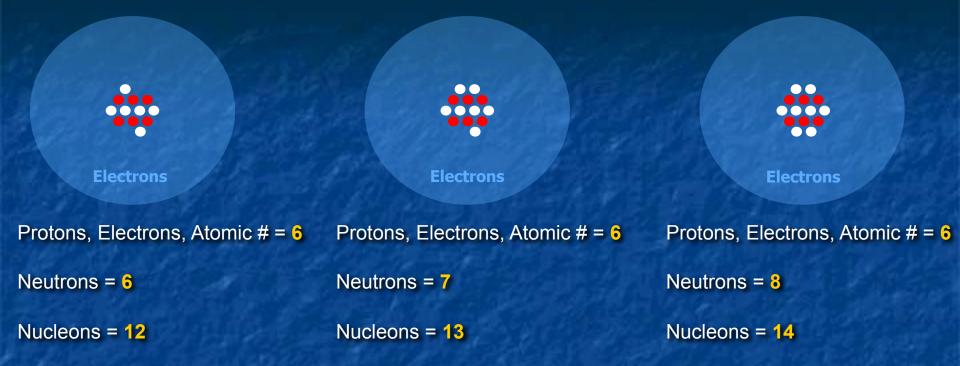
And 10⁻¹⁰ % of Carbon nuclei have instead 8 neutrons



Together these are the ¹²C, ¹³C, and ¹⁴C **isotopes** of carbon, with the

small / tiny fraction of heavier isotopes boosting the average C mass to 12.011 AMU

For Carbon, trying to capture all of that visually: 1



Abundance = 98.9 % Abundance = 1.06 % Abundance = 10-10 %

Name = Carbon 13

Symbol = 13 C

Symbol = 12 C

Name = Carbon 12

Mean Lifetime ² = Infinite Mean Lifetime ² = Infinite Mean Lifetime ² = 5700 years

Symbol = 14 C

Name = Carbon 14

¹⁾ Nuclear physic's tracking of protons, neutrons & electrons can easily confuse. In these notes I've thus put particular effort into my use of colors, tables and figures. Pause to study them - they may help you keep things straight.

In nuclear reactors (and bombs) a few atoms play leading roles

Uranium (U), **Plutonium** (Pu) and, perhaps in the future, **Thorium** (Th)

Uranium, with an atomic mass of 238.02, is currently the major player

Its atomic mass suggests that Uranium's most common isotope is ²³⁸U, which is indeed the case:

Uranium Isotope: Abundance in Uranium Ore: Radioactive Half-Life:

238U 99.27% Half-life: 4.6 billion years

235U 0.72% Half-life: 703.8 million years

Plus other isotopes, but all with natural abundance < 0.01%

Finite lifetimes mean these isotopes are ALL radioactive, eventually fissioning apart

But these extremely long lifetimes mean there is minuscule decay within human lifespans

In reactors OR bombs SOMETHING must vastly accelerate radioactive decay!

²³⁸U decay is strongly accelerated by collisions with HIGH energy neutrons:

Also called "hot" or "fast" neutrons (which I will emphasize by using red text):

238
U + 1 n (hot/fast) \rightarrow 239 U \rightarrow 239 Np + β \rightarrow 239 Pu + β where β ("beta") is nuclear physics speak for a high energy electron (which, like all electrons, have mass ~ 1/2000 that of protons and neutrons)

But ²³⁸U fission CAN NOT SUSTAIN a nuclear chain reaction

Because while ONE **hot** neutron causes ONE ²³⁸U atom to fission that neutron is captured and no replacement neutrons are generated

Which helps explain why ²³⁸U survives as Uranium's most abundant isotope

But it doesn't explain high historical interest in ²³⁸U's dead-end radioactive decay

THAT interest focused instead on one of ²³⁸U's nuclear fission products:

Plutonium 239 - Which produced the world's FIRST nuclear bomb explosion at the 16 July 1945 "Trinity" test in Alamogordo New Mexico

²³⁵U decay is most strongly accelerated by collisions with LOW energy neutrons:

Also called "slow" or "thermal" neutrons (which I will emphasize by using green text)

Its most likely fission decay path is:

```
<sup>235</sup>U + <sup>1</sup>n (slow/thermal) \rightarrow <sup>236</sup>U \rightarrow <sup>89</sup>Kr + <sup>144</sup>Ba + <sup>2</sup> <sup>1</sup>n (hot/fast) + 200 MeV <sup>1</sup>
```

But it has many other possible but less likely decay paths, including: 2

```
<sup>235</sup>U + <sup>1</sup>n (slow/thermal) \rightarrow <sup>236</sup>U \rightarrow <sup>92</sup>Kr + <sup>141</sup>Ba + <sup>3</sup> <sup>1</sup>n (hot/fast) + 170 MeV
```

235
U + 1 n (slow/thermal) \rightarrow 236 U \rightarrow 94 Zr + 139 Te + 3 1n (hot/fast) + 197 MeV

The weighted average of all paths => 235U fission produces ~ 2.4 (hot/fast) neutrons

Incoming neutrons DO stimulate ²³⁵U fission, liberating larger numbers of outgoing neutrons

But this does NOT readily grow into a nuclear chain reaction

Because the liberated **hot** neutrons only weakly stimulate fission of other ²³⁵U atoms (which, instead, interact strongly with only slow neutrons)

As circumvented in the Hiroshima Uranium Nuclear Bomb by means I'll discuss later

1) "eV" = (charge on 1 proton or electron) x (1 Volt) = 1.6 x10 $^{-19}$ Coulomb - Volts = 1.6 x10 $^{-19}$ Joules of energy 2) http://www.world-nuclear.org/information-library/nuclear-fuel-cycle/introduction/physics-of-nuclear-energy.aspx

Depictions summarizing 238 U and 235 U interactions with neutrons

238U: Slow incoming neutron:

(Neutron just keeps on going)



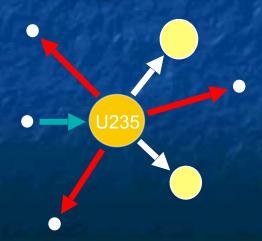
Fast incoming neutron:

Neutron capture → Nuclear fission



235U: Slow incoming neutron:

Neutron capture → Nuclear fission



Fast incoming neutron:

(Most Neutrons just keep on going)



But what if a fissioning ²³⁵U's fast neutrons could be slowed down?



THAT could sustain a rapid ²³⁵U chain reaction, as neutrons emitted by one ²³⁵U fission would then trigger fission of several more ²³⁵U's (and so on and so on)

And, at least in principle, there is an simple way of doing this:

Just force the hot neutrons to first bounce off the nuclei of a bunch of light atoms, where "light" means atoms with mass roughly comparable to that of the neutrons

Those light atoms will strongly rebound, each capturing part of the neutron's kinetic energy

Light atoms = NEUTRON "MODERATORS" (neutron energy absorbers)

Think of a fast cue ball slowed by bouncing repeatedly off other billiard balls

But in real-life there are a couple of other complicating possibilities:

Neutron collisions will hardly budge very heavy atoms

The neutrons WILL bounce off in another direction

But the heavier the target atom, the less Kinetic Energy it will siphon away

Heavy atoms = NEUTRON MIRRORS (redirecting but minimally slowing neutrons)

Which CAN be used to KEEP neutrons within the core of a nuclear reactor or bomb

Think of a fast cue ball bouncing off a big steel ball-bearing or small bowling ball

While the nuclei of certain atoms instead CAPTURE and HOLD neutrons

These, with many possible masses = **NEUTRON ABSORBERS / POISONS / SINKS**

Prominent examples include Xenon (Xe), Iodine (I), and Boron (B)

Their natural occurrence can hinder certain desired chain reactions, but in an emergency their deliberate introduction can quench a runaway nuclear reactor

Think of a cue ball NOT bouncing off other glue-covered billiard balls

Depicting hot neutron interaction with moderators, mirrors and poisons

Before: After:

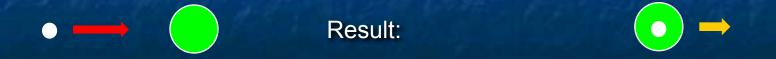
Neutron Moderator (light atom that absorbs some of neutron's kinetic energy):



Neutron Mirror (heavy atom that absorbs very little of neutron's kinetic energy):



Neutron Poison (atom that absorbs and then holds neutron inside its nucleus):



But some atoms BOTH desirably Moderate AND undesirably Poison

Most notably, **normal hydrogen** (1H) with its nucleus of a single lone proton:

Because of the near match in proton and neutron masses

a neutron striking normal hydrogen can transfer a LOT of energy to it

Further, lots of such hydrogen atoms are readily available in water

Making normal hydrogen (and H₂O) a STRONG Neutron Moderator:



But, while unlikely, ¹H's lone-proton nucleus can also absorb one or two neutrons

Making normal hydrogen a WEAK Neutron Poison:



But poisoning atoms can be largely filtered away via Isotope Separation 1, 2

- Which is an array of obscure, difficult and terribly expensive processes by which **DIFFERENT** isotopes of the **SAME** atom can be separated from one another
- For which conventional chemical refining is useless because all isotopes of the same atom have the same number & arrangement of electrons which makes those isotopes form identical bonds with all other atoms
- But isotopes can be DIRECTLY separated by applying Electromagnetic or Centripetal forces which, because F = ma, accelerate heavier isotopes more weakly thereby sending them along *slightly* different paths, facilitating their sorting
- Or, many early techniques exploited the fact that thermal equilibrium gives different isotopes (or isotope-containing molecules) the **same** Kinetic Energy which, because K.E. = 1/2 mv², means the heavier isotopes (or isotopic molecules) must have lower v's making both their migration and vibration are *minutely* slower
 - Which *minutely* slows heavier isotope **diffusion**, **decomposition** & **evaporation**Not enough to separate isotopes quickly or immediately, but enough to **mostly** separate them if the process is repeated over and over **thousands** of times

The development and proliferation of Nuclear Weapons and Reactors was (and continues to be) gated by the design & construction of Isotope Separation facilities

Applying this to normal H₂O's dual **Neutron** Moderating & Poisoning tendencies

To eliminate water's poisoning, use water with only H nuclei **already containing** neutrons. There is one such stable isotope, with 1 nuclear neutron, called **Deuterium**, or D:

Deuterium occurs naturally but it is very rare, with only ~ 1 in 6400 H atoms of natural water being Deuterium ¹



But, per the preceding slide, D₂O's motion & vibration are minutely slower which minutely slows D₂O's electrolytic decomposition into D₂ and O₂ gases

So, if natural H₂O is electrolyzed, gas emitted later has minutely enhanced D₂ concentration If ONLY that later gas is retained, recombined, condensed, and that process repeated THAT resulting water will have even higher D₂O concentrations

Repeat a HUGE number of times and almost pure $D_20 =$ "Heavy Water" is produced

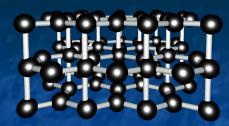
= A near ideal non-poisoning neutron moderator



As done by WWII Nazi nuclear bomb developers at the **Telemark** hydroelectric power plant in occupied Norway - Only to then be sabotaged by Norwegian commando attacks ¹

But one can moderate almost as well with the Carbon atoms of common Graphite

Common Carbon atoms are 12 times heavier than neutrons meaning they absorb less energy from colliding neutrons than is absorbed by a Hydrogen atom of near-neutron mass



But they make up for this by seldom if ever **capturing** neutrons which makes Carbon, like Deuterium, a non-poisoning **neutron moderator** (unlike common ¹H or ¹H₂O)

By using a Heavy Water OR Graphite Moderator, fission chain reactions can be sustained in naturally-occurring Uranium consisting of 0.7% ²³⁵U + 99.3% ²³⁸U

Heavy Water Reactors thus shift "obscure, difficult & terribly expensive" isotopic separation from their fuel to their water (which IS a lot easier and safer to separate)

Graphite Moderated Reactors entirely eliminate the need for ANY isotope separation

But incorporate a flaw that would hugely expand the impact of the Chernobyl disaster:

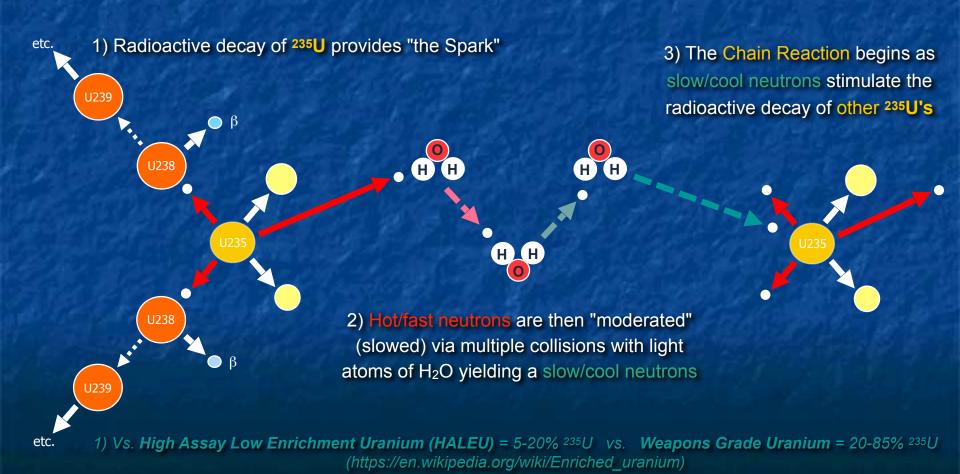
Superheated Graphite burns fiercely when suddenly exposed to air

Figure: Screenshot from my animation at: https://wecanfigurethisout.org/VL/Nanocarbon.htm/state/5

But reactors generally use a little bit of Uranium plus a WHOLE LOT of water

Thus, for easier and safer neutron moderation almost all "western" nuclear reactors now employ unenriched "light water" MODERATOR - despite its slight neutron poisoning effect - which is offset by the use of Uranium fuel mildly enriched by isotope-separation to 4-5% ²³⁵U

In such "Reactor Grade" / Low Enrichment Uranium (LEU) 1 the chain reaction then becomes:



In real life, the fission reaction products break down even farther:

The ²³⁵ U fission path is depicted horizontally, including side branches into . . .

a 144Ba fission path:

a 238U fission path:

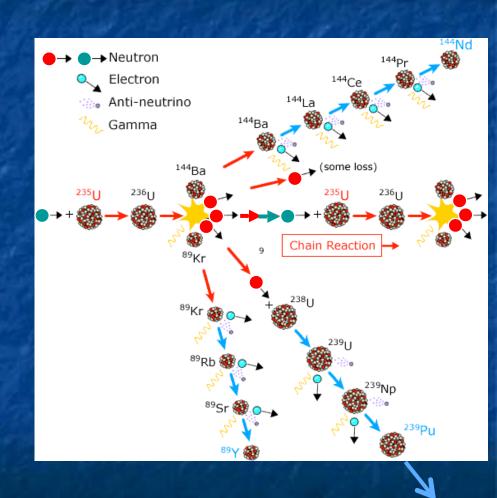
and a 89Kr fission path:

But all of these paths take TIME And they extend right off the page!

Importantly:

EVEN AFTER 235U FISSION STOPS its decay products continue fissioning for seconds, minutes or even hours!

Producing persistent intense HEAT that induced the NON-NUCLEAR explosions triggering 2 of 3 major Reactor Accidents



Modification of figure found at: http://www.nobelprize.org/educational/physics/energy/ fission 2.html

But could a full blown nuclear explosion instead be triggered?

Experts often rebut that possibility based on arguments citing "Critical Mass"

But their rebuttals are muddied by that simplistic and misleading term, which actually obscures key differences between nuclear reactors and bombs

To sustain the chain reaction, a neutron released by one fissioning ²³⁵U

MUST successfully induce the fission and neutron release from another ²³⁵U

If probability is < 1 the chain reaction dies out, and state is labeled **Sub-Critical**

If probability = 1, the chain reaction continues at a constant rate labeled **Critical** and the fuel involved is said to be of **Critical Mass**

If probability is > 1, the chain reaction grows and the state is then **Super-Critical**

But exceeding the "Critical" probability of 1 requires far more than just fuel mass

As can be demonstrated by the following simple diagrams:

Consider these contrasting possibilities:

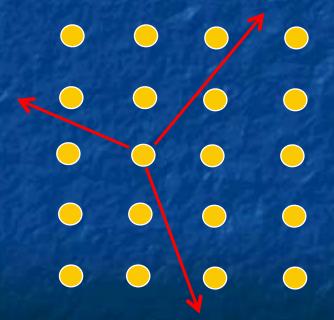
Say that (on average) one fissioning ²³⁵U atom emits exactly 3 neutrons:



Then consider different ways of packing such atoms:


High total mass

No collisions → No chain reaction



Low total mass

Two Collisions → Rapidly growing chain reaction



BECAUSE tighter packing makes collisions more probable!

Suggesting:


MASS / VOLUME or NUMBER / VOLUME (a density) is instead the CRITICAL factor


But high mass or number density (alone) might also be insufficient:

Consider two shapes, with same Mass, Mass / Volume, and Number / Volume:

NO collisions → No chain reaction:

One collision → Chain reaction:





Similar to heat, a shape with lower surface to volume ratio **traps** more neutrons

But high Total Mass AND Mass density AND Number density AND proper shape may STILL not be enough to achieve "Critical Mass"

It also depends upon purity - Or what in this context is called "Enrichment"

Consider two Uranium shapes with different ²³⁵U () to ²³⁸U () ratios

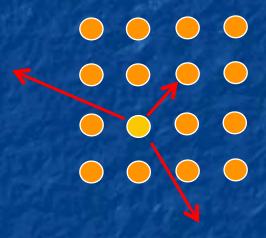
Reactor Grade Uranium: 4-5% 235U

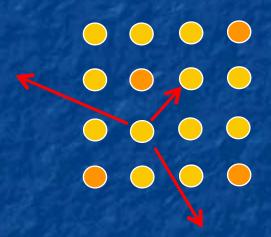
One ²³⁸ U collision → No neutron release

→ No chain reaction



One ²³⁵U collision → Chain reaction:





So "Critical Mass" is ACTUALLY about mass, density, shape, enrichment

And is ANY combination producing a chain-reaction of CONSTANT intensity 1

Nuclear bombs require growing ("Super Critical") fission chain reactions,

But a bomb's Super Critical chain reaction must also be what experts label "Prompt"

What is THAT all about?

In a "Super Critical Mass," the fission chain-reaction becomes increasingly intense yielding ever more intense heat that begins to fracture, melt & vaporize the fuel which thereby flows, and increasingly blows, rapidly apart!

But if that fissioning material **spreads too far apart**, **Super Criticality** is lost

Reverting to one of the preceding too dilute and/or too spread out configurations in which the probability of propagating a fission chain reaction falls below 1

A situation scientists gave the very descriptive name of nuclear FIZZLE

But isn't "fizzle" just a euphemism for "a slow explosion"

NO! - Not in an all important way: A nuclear fizzle releases immensely less energy than a nuclear explosion

Because:

A fizzle's slow **early** energy release, which IS due to nuclear fission, drives away (via melting and vaporization) the remaining nuclear fuel

Which, spread out, is no longer of Super Critical Mass / Super Critical configuration and not only does the chain reaction cease growing

but in much of the fuel the chain reaction is not even be sustained

In which case only a tiny fraction of the available fissionable material ever fissions

So a fizzle produces a much, much smaller net energy & radiation release

Which can be so weak that it ends up being more "meltdown" than explosion

The Prompt in Prompt Super Critical Mass alludes to fizzle-beating speed

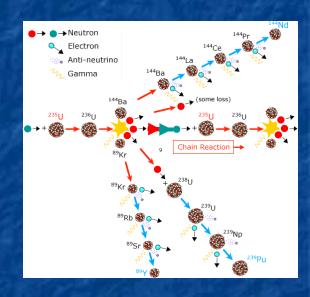
According to Wikipedia's "Critical Mass" webpage data: 1

To fission ~ all of a nuclear bomb's fuel requires at least 80 chain reaction cycles which must be completed within the ~ 1 microsecond before that fuel is thrown so far apart that the chain reaction is largely extinguished

But, from above, ²³⁵U fissions into all sorts of things over sub-microsecond to 1000's of second time scales

Bombs need a fizzle-avoiding design & fuel producing Prompt (submicrosecond) Super Critical Mass

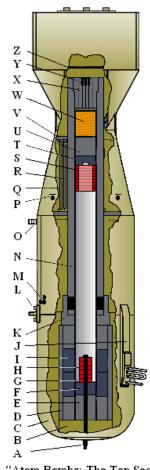
Reactors instead target a stable chain reaction rate
which requires a slightly Super Critical Mass of fuel



but stays well below **Prompt Super Critical Mass** thereby slowing any chain reaction rate variation to correctable second to minute timescales

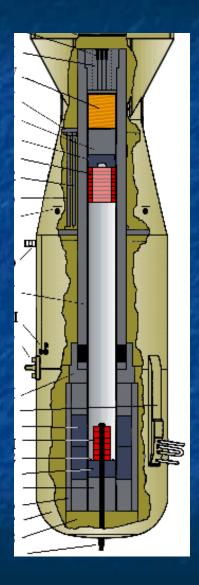
But to give those concepts substance its time to dig into technologies, starting with: The Technology of Nuclear-Fission "Atomic" Bombs

Producing a Prompt Super Critical Mass over Hiroshima required: "The Little Boy"



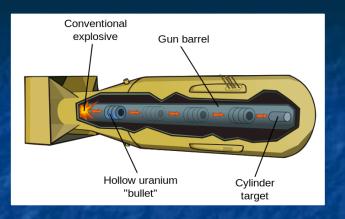
Cross-section drawing of Y-1852 Little Boy showing major mechanical component placement. Drawing is shown to scale. Numbers in () indicate quantity of identical components. Not shown are the APS-13 radar units, clock box with pullout wires, baro switches and tubing, batteries, and electrical wiring. (John Coster-Mullen)

- Z) Armor Plate
- Y) Mark XV electric gun primers (3)
- X) Gun breech with removable inner plug
- W) Cordite powder bags (4)
- V) Gun tube reinforcing sleeve
- U) Projectile steel back
- T) Projectile Tungsten-Carbide disk
- S) U-235 projectile rings (9)
- R) Alignment rod (3)
- Q) Armored tube containing primer wiring (3)
- P) Baro ports (8)
- O) Electrical plugs (3)
- N) 6.5" bore gun tube
- M) Safing/arming plugs (3)
- L) Lift lug
- K) Target case gun tube adapter
- J) Yagi antenna assembly (4)
- I) Four-section 13" diameter Tungsten-Carbide tamper cylinder sleeve
- H) U-235 target rings (6)
- G) Polonium-Beryllium initiators (4)
- F) Tungsten-Carbide tamper plug
- E) Impact absorbing anvil
- D) K-46 steel target liner sleeve
- C) Target case forging
- B) 15" diameter steel nose plug forging
- A) Front nose locknut attached to 1" diameter main steel rod holding target components



[&]quot;Atom Bombs: The Top Secret Inside Story of Little Boy and Fat Man," 2003, p 112. John Coster-Mullen drawing used with permission

So named because it WAS little and relatively simple:

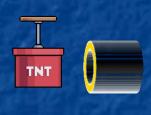


http://en.wikipedia.org/wiki/ Little_Boy


An 80-90% 235U Tube was SHOT thru a cannon into place around a cylinder of 80-90% 235U

Before cannon fired:

After cannon fired \rightarrow ²³⁵U Prompt Super Critical Mass:







Enhanced by a surrounding **Neutron Mirror** bouncing **back** neutrons leaking outward which was the ONLY way it **BEAT** the initial heat starting to push things back apart, avoiding fizzle, getting MOST of ²³⁵U to fission → ~ Complete energy liberation

The Manhattan Project didn't even advance test the Little Boy design:

- 1) Because they were almost certain it's simple idea / implementation would work
- 2) Because they'd produced so little of the absolutely necessary 80-90% enriched ²³⁵U (to be contrasted with the 0.7-5.0% ²³⁵U fueling common reactors)

Why had so little ²³⁵U been produced? Because ²³⁵U is SO HARD TO ENRICH!

As discussed earlier, ²³⁵U is **chemically identical** to ²³⁸U and separation must instead somehow exploit their mere 1% mass difference

Requiring isotope separation plants repeatedly sending Uranium feedstock through diffusion barriers OR mass spectrometers OR high-speed centrifuges OR . . .

Almost half of the WWII Manhattan Project's 27 billion dollar budget ^{1, 2} was spent developing & building such Uranium isotope separation plants ²⁻⁴

1) As expressed in equivalent 2023 U.S. dollars

2) https://en.wikipedia.org/wiki/Manhattan_Project

3) "The Making of the Atomic Bomb" by Richard Rhodes, 25th Anniversary Edition, Simon & Schuster (ISBN978-1-4516-7761-4)

Located in what had been the backwoods of Oak Ridge Tennessee:

Where, after being converted into UF₆, natural Uranium (99.3% ²³⁸U + 0.7% ²³⁵U)

was sent through these three plants, very, very gradually filtering out 238U in favor of the 235U



0.7% ²³⁵U \rightarrow 0.9% ²³⁵U Liquid Diffusion "S-50" Plant

Designed to house 1600 liquid thermal diffusion columns connected in progressive purification stages

https://en.wikipedia.org/wiki/ S-50_(Manhattan_Project)

https://ahf.nuclearmuseum.org/ ranger/tour-stop/s-50-plant/



0.9% ²³⁵U → 23% ²³⁵U

Gaseous Diffusion "K-25" Plant

Housing 2892 gaseous diffusion tanks connected in progressive purification stages, inside of what was then the world's largest building: Four stories tall, half mile long, 42.6 acre footprint

https://en.wikipedia.org/wiki/K-25



23% $^{235}U \rightarrow 80-90\%$ ^{235}U Electromagnetic "Y-12" Plant

With 11 electromagnetic "racetracks" through which only ²³⁵U could readily pass, organized into two progressive purification stages

https://en.wikipedia.org/wiki/ Y-12_National_Security_Complex

https://teva.contentdm.oclc.org/digital/collection/p15138coll18/id/305/

Plus references given on the preceding slide

As compared to the Plutonium required for the other WWII Nuclear Bomb:

Which was instead a direct product of ²³⁸U fission decay within a nuclear reactor:

$$^{238}U + ^{1}n \text{ (hot/fast)} => ^{239}U => ^{239}Np + \beta => ^{239}Pu + \beta$$

Then easily separated from co-products because different numbers of electrons meant that those co-products chemically bonded to different things

(Remembering that while ²³⁹U, ²³⁹Np and ²³⁹Pu share an atomic mass of 239 their electron counts = proton counts = atomic numbers are 92, 93 and 94)

The Manhattan Project hid its reactor in the badlands of Eastern Washington State within what was later named the "Hanford Nuclear Reservation" ¹ now better known as the Hanford Superfund Nuclear Waste Cleanup site ²



U.S. Government Accountability Office - 2022: 3

"One of the largest and most expensive environmental cleanup projects in the world"

"estimated that completing cleanup of the entire site (will) cost between \$300 billion and \$640 billion ⁴ and take decades"

1) https://en.wikipedia.org/wiki/Hanford_Site
2) https://www.hanford.gov/page.cfm/AboutHanfordCleanup
3) https://www.gao.gov/assets/730/722024.pdf
4) Equaling 10-20 times the entire WWII cost of the Manhattan Project ⁵

They had PLANNED to use that plutonium in the same Little Boy design

But they discovered that the plutonium fission reaction started up so much faster that

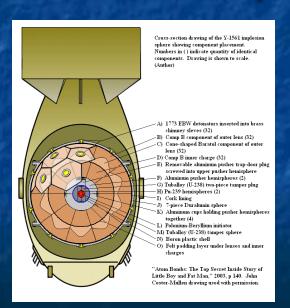
Pu would have begun blowing apart well BEFORE the canon

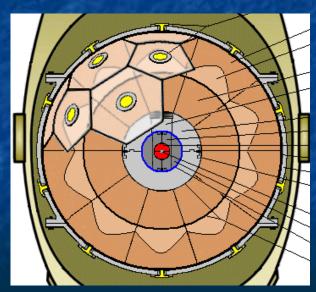
could fully merge the Pu tube and Pu cylinder, thereby producing a FIZZLE

So they were compelled to develop the much more complex "Fat Man" design:

A spherical shell of explosives surrounding a spherical shell of Pu designed to compress the Pu **shell** into a prompt supercritical **sphere** in < 1 micro-Sec ¹

THIS is what they tested at Alamogordo NM . . . and then dropped on Nagasaki





"Shaped" conventional explosive shell Smaller embedded Plutonium shell Final prompt supercritical sphere (---)



Bomb vs. Reactor comparison up to this point:

Uranium Bombs:

Are fueled by 80-100% 235U + 20-0% 238U

Before triggering, that fuel is separated and/or distributed such that it remains **sub-critical**Triggered chemical explosives then compress that fuel into a **prompt super-critical** condition

Rapidly growing fission reactions then produce heat working to counter that compression

But if the compression is forceful enough and fast enough (completed in ~ 1 microsecond)

virtually all of the fuel fissions before super-criticality is lost due to re-expansion

Reactors:

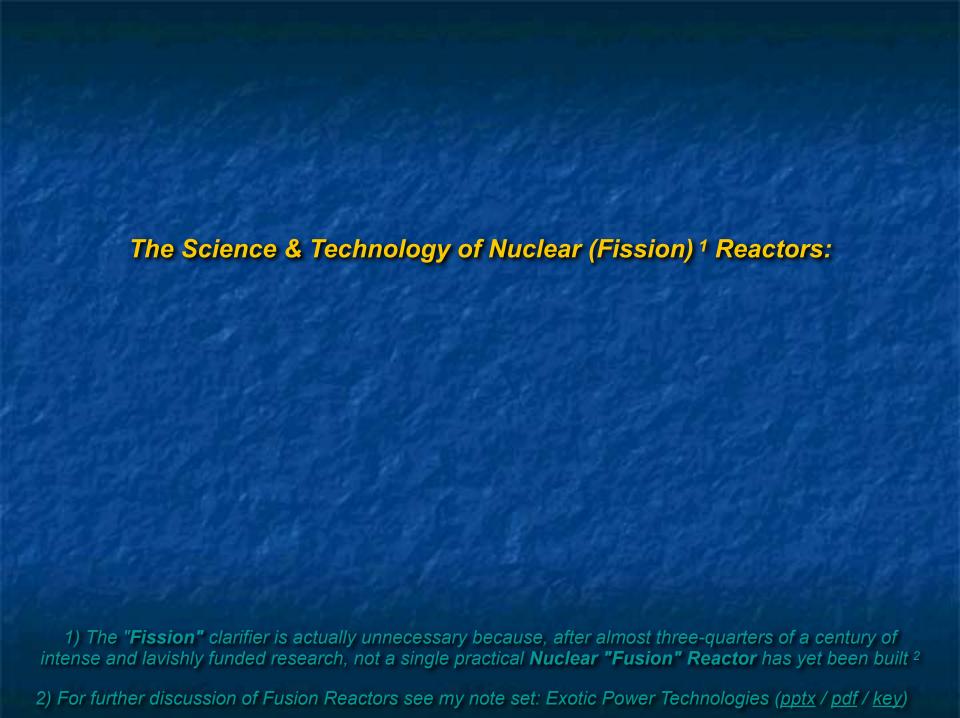
Are fueled by 0.7-5% 235U + 99.3-85% 238U

The Uranium fuel mass **alone** (even if lumped together via accidental meltdown) is **sub-critical**But inside an operating reactor, a sustained **critical reaction is induced** by the addition of:

Neutron Moderation generally (in the West) via cooling / heat-transferring water

Balanced by Neutron Poisoning from within movable control rods

Understanding a reactor's induced sub-critical → critical transition calls for a deeper look into:



Think of it this way: A Reactor = Sub-Critical Mass + an Accelerator + a Brake

The **Accelerator** is the **neutron moderator** (light / common water in most reactors)

The Brake is neutron poison (absorbers) contained within movable "control rods"

The **GOAL** is to balance those competing effects to such that:

Exactly **one** neutron ejected by first ²³⁵U is then absorbed by a second ²³⁵U Which then decays (and so on an so on) => **Constant energy release**

That balancing act is aided by an important characteristic of neutron emission:

Very few neutrons (~0.65%) are "prompt" = Released extremely quickly

Most neutrons instead take milliseconds to several seconds to emerge

Which means that the reaction can only build over seconds to minutes

Giving "control rods" much more time to move (and thereby control)

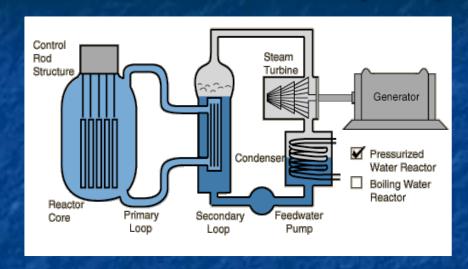
(Plus in many reactors, an additional intrinsic control mechanism - to be discussed shortly)

Light Water (normal water) Reactors come in two types:

Boiling Water Reactors (BWRs):

Control Rod Structure Steam Turbine Condenser Pressurized Water Reactor Boiling Water Reactor

Pressurized Water Reactors (PWRs):



Both use uranium enriched to 4-5% 235U

Pump

Core

Both use normal water to moderate some of the neutrons released by 235U fission

Both use neutrons (moderated & unmoderated) to stimulate further 235U + 238U fission

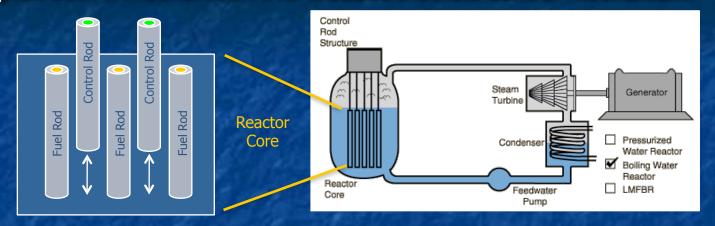
Both use fission heat to produce steam to spin turbines driving electrical generators

But they use different schemes to transfer that water-borne heat to produce that steam

Leading to their use of different control mechanisms & safety containment structures

Details of Boiling Water Reactors (BWRs):

Which exploit both a mechanical AND a subtle intrinsic control mechanism:



Fixed-in-place Fuel Rods are immersed in the partially water-filled reactor core

These are extremely heat-resistant zirconium tubes (1-2 cm dia. / 3-4 m long)

containing tall stacks of cylindrical 4-5% ²³⁵U + ²³⁸U fuel pellets

Interleaved with similar but movable **Control Rods** filled with **neutron poisons**Which can be lowered to increasingly obstruct neutron paths between **Fuel Rods**, absorbing more neutrons and thereby **"braking"** the fission reactions

While surrounding water provides **moderation** "accelerating" the fission reactions

As fission heat drives that boiling water's expansion into turbine-spinning steam

After driving the turbine, the steam is cooled, condensed & returned to the reactor

But what if water is somehow lost (and not replaced by automatic systems)?

This is where a subtle intrinsic BWR control mechanism can come into play

Use of enriched 4-5% ²³⁵U adds more neutrons, countering water's mild poisoning of them Water's strong effect is then moderating hot neutrons so that they split more ²³⁵U atoms

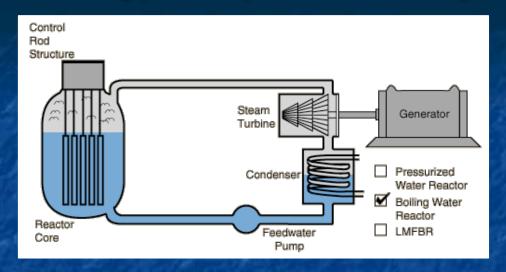
To start the reactor, its neutron-poisoning Control Rods are gradually withdrawn, a fission chain reaction begins and the reactor core & surrounding water begin to heat, until the water is hot enough that steam begins to bubble up out of it which is then piped to the turbine-generator beginning production of electrical power

For MORE power, Control Rods are withdrawn further, the rate of Uranium fission increases, the water boils more vigorously, the additional steam spins the turbine-generator faster

However: Because steam bubbles contain ~ 2000X less water/volume than liquid water, there are fewer water molecules between the Fuel Rods, cutting neutron moderation making it harder and harder to increase heat-producing fission within the reactor

Which SHOULD make an out-of-control BWR core meltdown much less likely

But there is an offsetting potential problem with Boiling Water Reactors:



The turbine-generators are located OUTSIDE the reactor safety containment structure **because** they are complex machines requiring ongoing attention & maintenance

Meaning water from the very core of the nuclear reactor must continuously cycle in & out of the safety containment structure

Fortunately, **pure water** (¹H₂ ¹⁶O) cannot become strongly / persistently radioactive: Neutron-induced ²H (D) is stable while ³H is only very weakly radioactive Neutron-induced heavier oxygen isotopes (e.g. ¹⁷O & ¹⁸O) are stable

The alternative of Pressurized Water Reactors (PWRs):

Partially inspired by concerns about BWR reactor core water exiting its containment:

Because if that water picked up **impurities**, THEY could become **strongly** radioactive

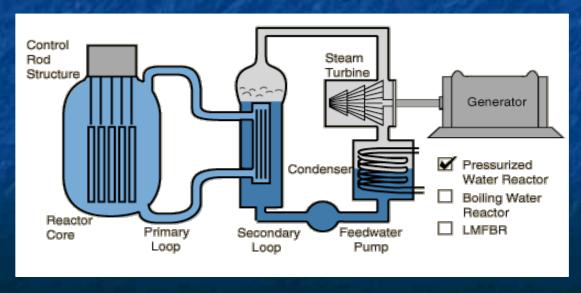
Or if the reactor Fuel Rods leaked, that water would transport **massive** radioactivity

So instead of the BWR's one water loop, in a PWR there are two water-cooling loops:

A highly-pressurized & superheated **Primary Water Loop** enters the reactor's core

Outside the core - **but still within the containment structure** - heat is transferred to

A **Secondary Water Loop** which exits the containment to drive the turbine-generator



Subtleties of Pressurized Water Reactors (PWRs):

The Primary Loop's job is maximizing heat delivered to the Secondary Loop

In a PWR, that Primary Loop is therefore highly pressurized which allows its water to:

- 1) Be heated far above it's normal 100°C boiling temperature carrying more heat
- 2) But still remain a dense liquid (rather than a dilute vapor) carrying more heat

Both of which can enhance the overall "thermal efficiency" of PWRs, possibly yielding more generated electrical power per Uranium fuel input & nuclear waste output

But the water in the PWR's Primary Loop is ALSO its NEUTRON MODERATOR

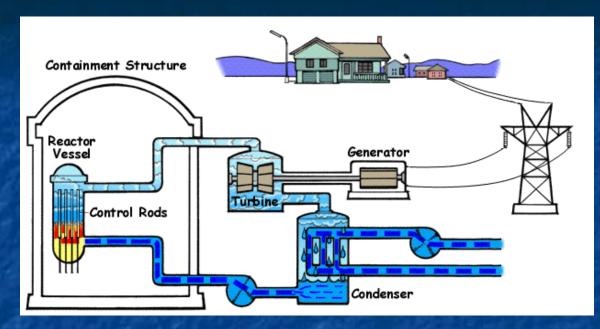
Under pressurization, THAT liquid water cannot significantly expand or vaporize So the degree of neutron moderation (which accelerates ²³⁵U fission) will **not** automatically decrease as the reactor core heats up

So Pressurized Water Reactors (PWRs) lack the intrinsic negative feedback mechanism that enhances the stability of competing Boiling Water Reactors (BWRs)

Comparisons focusing on water's temperature, flow, liquid vs. steam state:

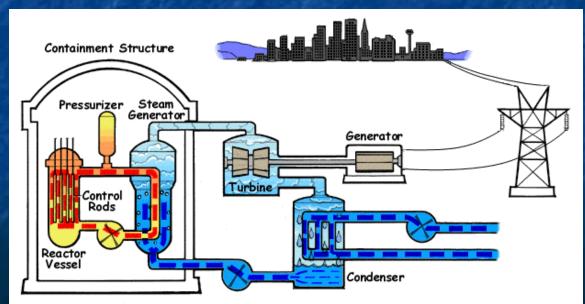
Boiling Water Reactor:

www.nrc.gov/reading-rm/basic-ref/ students/animated-bwr.html



Pressurized Water Reactor:

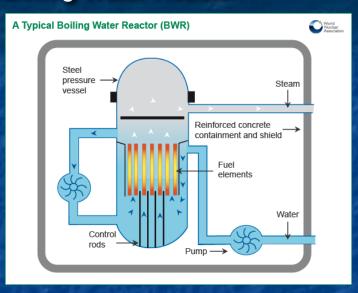
www.nrc.gov/reading-rm/basic-ref/ students/animated-pwr.html



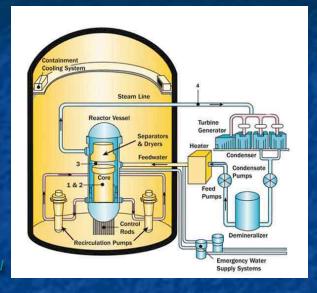
(These animations play within Powerpoint & Keynote)

Comparisons focusing on details - but weak on big picture (such as containment)

Boiling Water Reactor:

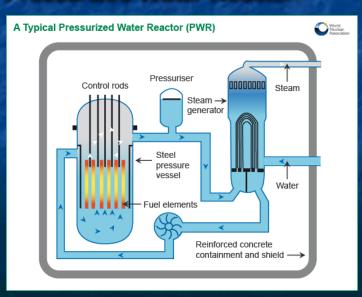


www.world-nuclear.org/info/ Nuclear-Fuel-Cycle/Power-Reactors/Nuclear-Power-Reactors/

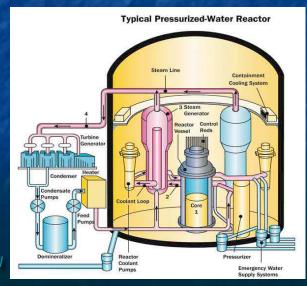


www.nrc.gov/reactors/bwrs.html

Pressurized Water Reactor:



www.world-nuclear.org/info/ Nuclear-Fuel-Cycle/Power-Reactors/Nuclear-Power-Reactors/



www.nrc.gov/reactors/pwrs.html

Finally, more accurate depictions of containment strategies & structures:

Boiling Water Reactor:

Strong reactor vessel containment

Weak **reactor building** containment (often conventional flat walls & roofs)

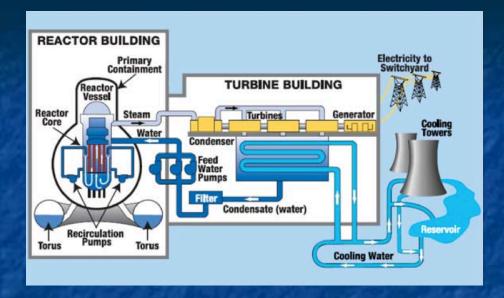
No turbine building containment

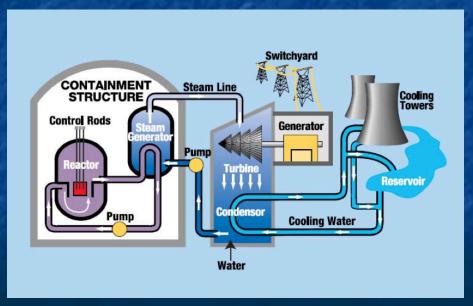
Pressurized Water Reactor:

Weak **reactor vessel** containment

Strong reactor building containment of reactor vessel & steam generator (steel-reinforced concrete domes)

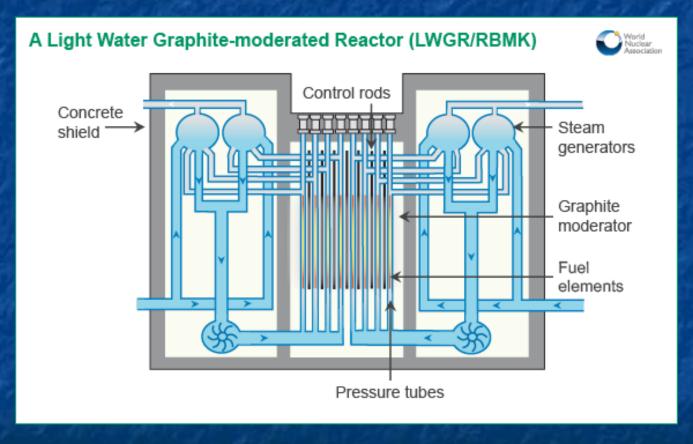
No turbine building containment





But we also need to consider one other (non-Western) type of reactor:

The RBMK (Reaktor Bolshoy Moshchnosti Kanalnyy) reactor – as used at Chernobyl



http://www.world-nuclear.org/info/Nuclear-Fuel-Cycle/Power-Reactors/Appendices/RBMK-Reactors/

RBMK Reactors

RBMKs use **partially** pressurized cooling water, that **is** allowed to boil

Putting them somewhere **between** the previous **BWR** and **PWR** designs

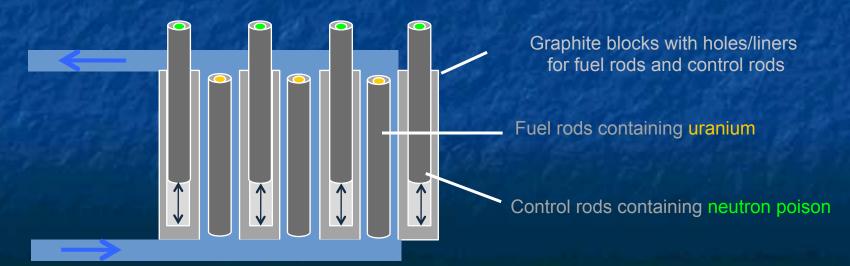
But they use water ONLY for heat transfer and NOT for neutron moderation

Instead, fuel rods rest in oversized metal-lined holes in blocks of **Graphite**

With thin layers of cooling water flowing between rods and liners

Plus gas flow for heat transfer between liner and block / block to block

The graphite (alone) produces near complete neutron moderation



Unique design goals & characteristics of RMBK reactors:

Design goals were to:

- Use much cheaper un-enriched natural uranium: 0.7% ²³⁵U + 99.3% ²³⁸U
- Produce BOTH electrical power PLUS plutonium for weapons
- Build unusually large high power reactors, at unusually low costs

Which was accomplished via:

- Complex heat transfer scheme combining thin layers of water + inert gas flows
- Constant, heavy, neutron **moderation** provided by (**flammable**) graphite blocks

 With neutrons **already** moderated, water's **moderation** becomes unimportant!
- WITHOUT heavily reinforced reactor containment vessel / containment building

As used in western reactors including both BWR and PWR designs above



The Three Mile Island Accident

Eastern Pennsylvania - 28 March 1979

Babcock & Wilcox Pressurized Water Reactor #2 (one of two on site)

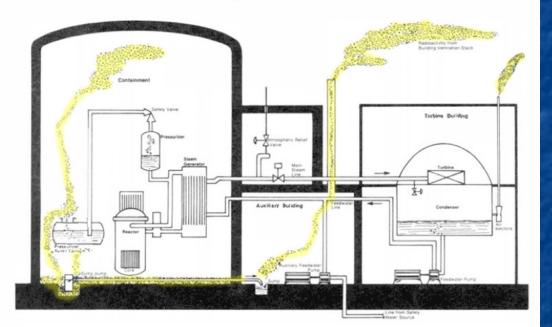


The ordeal at Three Mile Island

tion of Mesopolitan Edison Company, a member company of General Public Utilities (GPU). The initial event at the unit, located near Harrisburg, Pa, has been characterized as a loss-of-normal-feedwater subfine trip—with comdications. As Norman Rasmussen of M.I.T. explained the oflowing Sunday on A BC's television program "baues and

and human error contributed to the ill-controlled accident
fast was touched off at about 4 am. on withouthay, March
28, at Unit 2 of the Breet Mills hind nuclear power tisquickly went on to clarify). The TMA-2 "versat," but certainly promises to have major consequences for the utilization of nuclear power in America and elsewhere— this in spite of the fact that the accident was contained and the amounts and forms of radioactivity that did excape from the plant, appeared, by most accounts, to have be





Simplified PWR Showing Three Mile Island Release Paths

Yellow highlighting of Radiation Release Paths added

Figure from the "Nuclear Newswire" - American Nuclear Society Reports, 1979 & 2022:

- 1) https://www.ans.org/file/6411/TMI%20Report%20Featured%20Image.jpg
- 2) https://www.ans.org/news/article-3916/the-three-mile-island-special-report/

Drawing from Presidential, Nuclear Regulatory Commission & Press Reports: 1-3

Initial fault was in the secondary water cooling loop (outside the containment):

A filter clogged, operators tried to clean it by injecting compressed air

The resulting over-pressurized water leaked into a pneumatic control line

Hours later the compromised pneumatic line caused secondary loop pumps to trip off

→ Secondary loop could no longer remove heat from the reactor core's primary loop

Primary cooling loop then overheated, initiating automatic "SCRAM" shutdown

Ramming control rods fully downward to quench 235U fission in the reactor's core

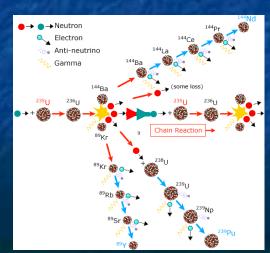
But there was already a HUGE amount of latent heat within the reactor core

Plus heat **still being generated** by the continued breakdown of ²³⁵U fission products:

1) https://www.osti.gov/biblio/6986994

2) https://www.nrc.gov/reading-rm/doc-collections/fact-sheets/3mile-isle.html#tmiview

3) https://www.graphicnews.com/en/pages/38900/us-40th-anniversary-of-thethree-mile-island-accident



With the SCRAM, three emergency pumps automatically turned on to cool the core

But two were blocked by manual shutoff valves left closed after earlier maintenance

Thereby dramatically diminishing the emergency cooling system's effectiveness

The Primary loop heated to point its pressure relief valve (PORV) was energized to open

When excess pressure was vented, that valve **should** have then closed

Stopping further loss of water from that primary cooling loop

But the **pressure relief valve instead stuck open** continuing its release of cooling water

As PORV's had stuck open **nine** previous times on Babcock + Wilcox reactors ¹

But dark control room light indicated that power to open the valve had been removed

And there was no light indicating whether or not valve HAD actually closed

Operators misinterpreted dark "open" light as indicating PORV valve closure:

Undetected stuck-open valve continued water release from primary cooling loop

Which operators did not notice because the reactor had been designed & built with no direct way of measuring the cooling water level around the reactor core (!) ¹

But instruments DID suggest water was in the **Pressurizer** ABOVE the reactor

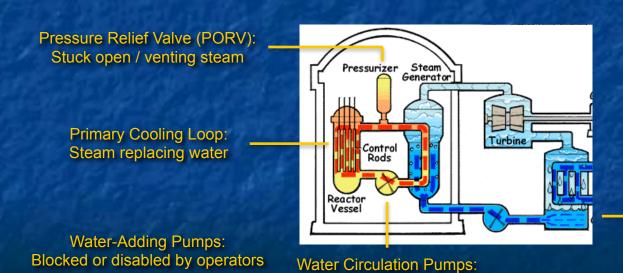
So operators assumed that the reactor below it must still be fully immersed in water

Then, because of pump vibrations, and fearing pressurizer would overfill (and fail):

Operators shut down automatic pumps trying to add water to the primary loop

In fact, the water level had already fallen below the top of the reactor's core, falling ever lower as steam continued to exit via the stuck-open valve

The water pumps had vibrated because they'd been trying to pump steam!



Vibrating / pumping steam

Secondary Cooling Loop: Shut down by filter-cleaning

Confusion reigned for four hours during which:

About half of the reactor's core melted down releasing uranium inside the containment

As in "The China Syndrome" movie which coincidentally debuted the very same week

The superheated Zr metal of the fuel rod tubes began catalyzing steam's decomposition:

$$2 H_2O + hot Zr \rightarrow 2 H_2 + O_2$$

Filling the containment building with H₂ and O₂

which eventually found an ignition source and explosively recombined ¹

(luckily) blowing only relatively small holes in the containment's walls,

venting proportionally small amounts of radioactivity to the surroundings

The same mechanism that would produce Fukushima's explosions 32 years later

Which continued until a fresh clearer-headed new shift of operators figured out that:

rather than needing LESS water, the reactor's core desperately needed MORE water, thereby finally beginning to bring the TMI reactor accident under control

Partial list of faults and errors:

Equipment failures:

Stuck open primary loop pressure relief valve

Indicator giving only intended state of that valve and not its true state

Lack of dedicated indicator giving water level in core

Control system producing over 100 simultaneous alarms in first minutes of failure

Management / operator / training errors:

Initial procedure for cleaning out secondary cooling loop's clogged filter

Emergency cooling system manual valves left closed after earlier maintenance

Misinterpretation of badly designed pressure relief valve indicator

Operator mistrust of automatic safety systems (for cause?), leading to:

Operator misuse & override of water cooling systems, replicating errors that 18 months earlier **almost** brought down another Babcock & Wilcox reactor:

A previous near disaster about which TMI operators were never informed 1-3

Quoting directly from the

Report of the President's Commission on the Accident at Three Mile Island: 1

Excerpt from "Handling of the Emergency" (page 17):

"The response to the emergency was dominated by an atmosphere of almost total confusion. There was lack of communication at all levels. Many key recommendations were made by individuals who were not in possession of accurate information, and those who managed the accident were slow to realize the significance and implications of the events that had taken place."

Excerpt from "Warning" (page 24):

"We have stated that fundamental changes must occur in organizations, procedures, and, above all, in the attitudes of people. No amount of technical "fixes" will cure this underlying problem. There have been many previous recommendations for greater safety for nuclear power plants, which have had limited impact. What we consider crucial is whether the proposed improvements are carried out by the same organizations (unchanged), with the same kinds of practices and the same attitudes that were prevalent prior to the accident. As long as proposed improvements are carried out in a "business as usual" atmosphere, the fundamental changes necessitated by the accident at Three Mile Island cannot be realized."

In light of the above, I must note that in researching modern TMI "information webpages" posted by BOTH industry associations AND federal agencies many (if not most) **still** fail to mention central critical errors, some omitting even the egregious failure to reopen emergency valves after earlier maintenance.

Suggesting, sadly, that the Commission's final warning has fallen on largely deaf ears

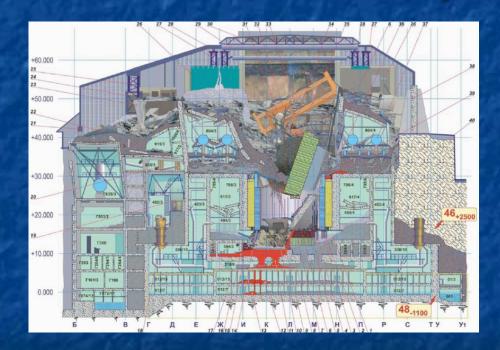
The Chernobyl Accident

Ukraine (then Soviet Union) - 26 April 1986 RBMK Reactor #4 (one of four on site)

Before:



After: As now entombed inside a massive "sarcophagus"



Unlike almost all Western Nuclear Power Plants . . .

Chernobyl's RBMK reactors use masses of Graphite as a Neutron Moderator

This solid does not expand and then boil away as temperature increases

Thus, as reactor power increases, its neutron moderation does not diminish vs. moderating water whose loss would have dampened fission

Graphite cores produce strong, continuous, neutron moderation:

Initially hot neutrons with extremely high kinetic energy
undergo many, many collisions with cooler graphite (carbon) atoms
leading to neutron kinetic energy approaching that of the ambient atoms

So from then on, these cooled neutrons are almost as likely to gain energy from atomic collisions as lose energy from atomic collisions

Leading to Chernobyl's 1st positive feedback loop:

Water no longer moderated these already slowed down neutrons

However, water did still absorb neutrons, slowing nuclear fission reactions

But then, when the reactor began to overheat and its water started to boil:

There was less water per volume →

There was less neutron absorption per volume →

Leaving more neutrons to accelerate nuclear fission

This acceleration of fission, upon creation of steam bubbles, is called a:

Positive void coefficient 1-3

"Positive" in the sense that it provides positive feedback, stoking the fission reaction

So when Chernobyl started to overheat, this further accelerated the heating

Chernobyl's 2nd positive feedback loop: Its strange control rods

Neutron absorber		
	Displacer	Water
		Reactor core

A control rod's job is to slow nuclear fission when it's pushed into the reactor core

But before a control rod enters the reactor core, its hole is filled with water

Which (per discussion above) already absorbs some neutrons

Designers wanted strongest possible drop in neutrons when the absorber entered

So they decided to kill off the initial absorption of the neutrons in water, by first pushing out water, via a unique **Displacer** extension of the control rod

But that meant as a control rod entered reactor, neutron population changed as:

Medium (due to water) → High (no loss in displacer) → Low (due to absorber)

In the middle (with only displacer inserted) nuclear fission instead accelerated Accelerating even more because displacer was made of neutron moderating graphite

Chernobyl's 3rd and 4th positive feedback loops: Involving Neutron "poisons"

I described earlier how things like Xenon, Boron & Iodine act as **neutron poisons**Absorbing but not re-emitting any neutrons (taking them out of play)

But fission chain reactions themselves produce poisons within the fuel mass
Meaning Control Rods must be gradually withdrawn to maintain reactor power

But more subtly (and potentially deadly):

At HIGH reactor power strong neutron flux can make Control Rod poisons radioactive

Causing them to fission away into new non-poison elements

Diminishing the effectiveness of the Control Rods

→ Positive feedback loop driving the reactor power output even higher

At LOW reactor power neutron poisons tend to build back up (per first point above)
Which drives nuclear fission rate down even further

→ Positive feedback loop driving the reactor power output even lower

Before the accident, the Chernobyl Reactor had been running at low power

Meaning the fourth positive feedback loop had been in effect for a long period leading to a higher than normal net amount of **neutron poison** within the reactor

As the operators now wanted to bring the reactor back to full power
they knew they would have to withdrawal control rods **farther** than normal
or withdraw **more** fuel rods than they would normally withdraw

But as the reactor heated up, accumulated poisons would begin to burn off (fission away)

meaning operators would have to drive control rods back to their normal operating depth

or increase the number of fully inserted control rods back to the normal number

This normal, carefully balancing Chernobyl reactor start-up procedure was spelled out

As similar careful start-up procedures are spelled out for reactors around the world because they ALL suffer from this same poison build-up / burn-off phenomenon

But late at night, doing a much delayed test, in the absence of senior reactor staff, these particular Chernobyl operators were in a hurry and they withdrew many more than the recommended number of control rods

Four positive feedback loops → Instability → Sudden intense spike in fission

And, due to their abnormal procedures, they'd left themselves no margin for error Likely leading to ("likely" because witnesses were dead and the damage overwhelming):

- A Massive Steam explosion blowing the lid right off the top of the reactor
- Which immediately exposed the super-hot reactor core to air (and its O₂) because RBMK's were built **without** western-style containment buildings
- Allowing air (w/ its oxygen) to reach the super hot graphite moderator blocks
- Causing those graphite blocks to near instantaneously burst into flame
- Producing the strong smoke plumes and thermal updrafts which, in short order, distributed radioactive debris & dust all across eastern Europe

Extraordinarily bad reactor design OR extraordinary human error?

I'd argue "both" - which I invite you to personally research 1-3

But given RMBK's limited Western use, I'm instead going to move onward to . . .

The Fukushima Daiichi Accident

Fukushima, Japan - 11 March 2011 General Electric Boiling Water Reactors #1 - #4



Figure: Institute for Science and International Security report (only one week after accident) 1

Tōhoku Earthquake and Tsunami 1

14:46 PM: Richter 9.1 earthquake occurs ~ 70 km east of the Fukushima shore



Local electric power grid crashes due to earthquake damage

But earthquake sensors automatically initiate shutdown of reactors

Activating reactor-site diesel backup generators which:

Power SCRAM insertion of control rods to quench ²³⁵U fission

Energize emergency water cooling pumps

15:36 PM: Tsunami waves flood reactor sites

Shutting down diesel backup generators

Halting emergency shutdown procedures

Eliminating power to control room instruments

Leaving plant operators literally in the dark



(This video plays within Powerpoint & Keynote

1) https://en.wikipedia.org/wiki/2011_Tōhoku_earthquake_and_tsunami Video: Excerpt from PBS Nova's "Nuclear Meltdown Disaster" (2015)

Fukushima's TWO Reactor Complexes:

Fukushima Daiichi (Fukushima #1):

Six 1967 vintage General Electric BWR's, ~ 225 km northeast of Tokyo ¹
Three operating when 11 March 2011 tsunami struck, precipitating their destruction



Fukushima Daini (Fukushima #2) located 12 km to the south:

Four 1982 vintage reactors of same basic design, all four in operation that day ²
But here, heroic and often inspired operator action prevented reactor destruction ³



I found **reams** of information about the Fukushima accident

With much more detail & consensus than I found for the TMI & Chernobyl accidents

But in the end, it wasn't all necessary, because this accident was easy to figure out:

It wasn't due to unpredictable equipment breakdowns

It wasn't due to lack of operator training or operator errors

It was instead due to design shortcomings and compromises

that were well known and had been recognized for decades,

but which were accepted based on the cost reductions they facilitated

Accepted by reactor's owners: Tokyo Electric Power Company (TEPCO)

Accepted by the reactors' designers & builders: GE / Toshiba / Hitachi

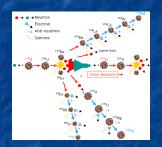
And accepted by the responsible Japanese Government Regulators

Fukushima design shortcoming #1 (shared by all reactors):

As discussed earlier: Turning off a reactor doesn't really turn it off

A reactor is "turned off" by inserting control rods containing **Neutron poisons** absorbing so many neutrons that fission of ²³⁵U (but only ²³⁵U) is abruptly curtailed

But a rich population of previously created ²³⁵U fission products continue fissioning, releasing large amounts of heat, for additional seconds, minutes or hours, adding to the heat that had already built up within the then operating reactor!



The **Reactor Core** itself may be able to withstand the resulting temperatures because it's built with expensive & exotic high temperature materials, possibly including: Melting Points (°C): Titanium 1670 Zirconium 1854 Tantalum 2950 Tungsten 3400

But the reactor shell and piping can be substantially less temperature resistant:

Melting Points (°C): Irons 1127-1204

Carbon Steels 1371-1593

Stainless Steel 1510

The result: AFTER shutdown reactors MUST be cooled for DAYS

Future reactors might be able to do this using only stored water + gravity

For instance, GE's ESBWR design and certain Small Modular Reactor (SMR) designs

But I have yet to learn of a single such passively cooled reactor in actual operation

Today's reactors are instead actively cooled, meaning that upon shutdown

electric pumps must circulate cooling water for the required multiple days

Shutting down a Nuclear Power Reactor thus requires days of Electrical Power

Which can't be supplied by the then shutting-down or already shut-down reactor

And if unavailable from a neighboring still operating reactor

it's imperative that electrical power remain available from **SOMEWHERE ELSE**

So how did the builders / owners / regulators of Fukushima address this challenge?

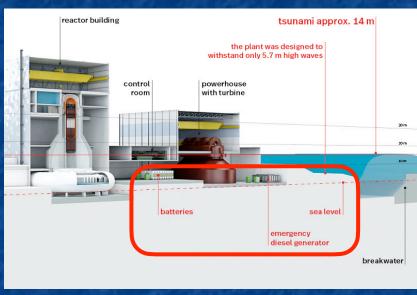
For backup shutdown electrical power they added to each reactor installation

banks of batteries AND diesel-powered electrical generators

But WHERE were those batteries & diesel electric generators placed?

On the edge of perhaps the world's most seismically active & tsunami prone coast Indeed, on one of the coasts where "tsunamis" actually got their name!





Where these back-up batteries and diesel electric generators were built into

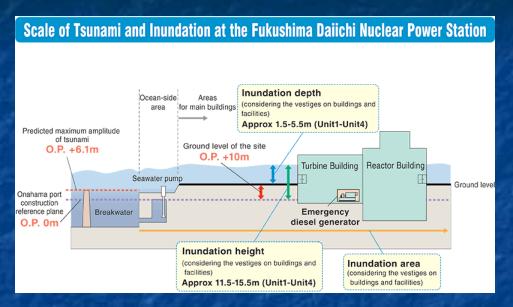
BASEMENTS.... AT NORMAL SEA LEVEL (right figure, highlighted by red box)

WHY locate plant, pumps & generators AT sea level (vs. up the adjacent hill)?

Likely only to allow use of cheaper pumps/pipes unable to pump water up/down that hill

Compounded by Fukushima design shortcoming #2: Inadequate Tsunami protection

From the summary of a later Federation of Electric Power Companies of Japan (FEPC) report: 1



Interpreting figure's O.P. ("Onahama port construction reference plane") as normal sea level:

- An offshore Tsunami Barrier was built reaching 6.1 meters above O.P.
- Behind which the reactor complex's ground level was 10 meters above O.P.
- But, according to this figure, the emergency diesel generators were actually BELOW O.P.
 - Meaning they could even have been flooded by everyday groundwater seepage

All mooted by the arrival of a Tsunami extending 15.5 METERS ABOVE above O.P.

But those shortcomings were actually identified well before the "accident" 1-3

First, while the design's goal was to block tsunami's of **10 METERS** height the **actual design** incorporated an only 6.5 meter high offshore barrier apparently just **hoping** it would slow 10 meter high water enough that it would not then flood up upon onto the 10 meter high ground around the reactors

But even that optimism-based scenario was undermined by subsequent studies suggesting that the risk of even larger tsunamis was too high and that the barrier height should be very significantly increased

TEPCO considered those studies but ultimately decided against higher barriers

Fearing that admission of their design error at Fukushima might lead to calls for similar barriers, or barrier heightening, at other Japanese nuclear plants

(including at sites where the tsunami threat was less acute)

Instead, SOME of the backup generators were moved up to the top of the hill

But their power lines and circuit breakers were left down in those basements

where they were flooded and knocked out of service when the tsunami hit

Have we in the U.S. been any smarter, wiser, or less-penny pinching?

Humboldt Bay Nuclear Power Plant (first of three U.S. west coast Nuclear Plants): 1

1960: Construction begun on the northern California coast, with the plant was sited on the Pacific Ocean waterfront, at essentially sea level, but behind a modest piled stone berm

1964: Record-breaking 1964 Alaskan Earthquake triggers tsunami devastating the nearby Northern California town of Crescent City ²

Subsequent study indicates that city had "experienced tsunami conditions 31 times between the years 1933 and 2008" ²

1963: Construction of the Nuclear Plant completed and plant commissioned

2004: Plant operator PG&E announces that it has lost three nuclear fuel rods

2020: Plant decommissioned, in part due to discovery of new nearby earthquake faults





Minor natural protection

(Google Earth)

Stone berm

San Onofre Nuclear Power Plant (second of three U.S. west coast Nuclear Plants): 1

1964: Construction begun on the southern California coast, not far north of San Diego with plant sandwiched between Interstate Highway 5 and Pacific Ocean waterfront, immediately south of popular state park & beach (where I vacationed as a child)


Built at essentially sea level, without natural or added artificial tsunami barriers

2012: Both reactors shut down:

"after premature wear was found on more than 3,000 tubes in replacement steam generators that had been installed in 2010 and 2011"

2013: U.S. Senate Environment and Public Works Committee chairman claims plant: "posed a danger to the eight million people living within 50 miles of the plant"

2013: Plant decommissioned





Diablo Canyon Nuclear Power Plant (third of three U.S. west coast Nuclear Plants): 1

1968: Construction begun on **very lightly populated** California coast roughly midway between San Francisco and Los Angelas, **atop a 26 meter tall cliff**

Later discovered that plant was within 5 km of two previously unknown earthquake faults

But Nuclear Regulatory Commission comparative review of U.S. nuclear power plants concluded that Diablo Canyon had "a high level of preparedness and strong capability in terms of equipment and procedures to respond to severe events"

2021: Among vigorous calls for plant's shutdown, a MIT / Stanford study concluded:

"keeping Diablo Canyon running until 2035 would reduce the state's carbon emissions from electricity generation by 11% every year, save the state a cumulative \$2.6 billion . . . and improve the reliability of the grid" ¹

Present Day: That debate continues



Photo: www.ojaipost.com/2011/03/diablo-canyon-nuclear-plant/
1) https://en.wikipedia.org/wiki/Diablo Canyon Power Plant




Photo: https://wonderfulengineering.com/wp-content/uploads/ 2021/10/diablo-canyon-exterior-2-2.jpg

Returning to Fukushima: where within minutes of the tsunami wave . . .

SEVEN operating Nuclear Reactors (3 at Fukushima Daiichi + 4 at Fukushima Daini) have SCRAMMED, quenching ²³⁵U fission within their cores

But products of earlier ²³⁵U fission continue their fission decay adding more and more heat energy into those reactor cores

Which have now lost both normal AND emergency backup cooling due to massive basement-level tsunami flooding

Allowing the reactor cores to get hotter and hotter

AND for the spread of intense heat into other parts of the reactor

never intended to operate at such extreme high temperatures

Threats now compounded by . . .

Fukushima design shortcoming #3 (shared by many/most reactors): Spent Fuel

"Spent fuel" is really not all that spent:

After two years in a reactor ≤ 25% of the ²³⁵U actually fissions, but it must nevertheless then be replaced because ²³⁵U fission can no longer be sustained (i.e., because what started as 4-5% ²³⁵U fuel has become ~ 3-4% ²³⁵U fuel)

Thus, rather than trying to immediately bury it for millennia, it makes much more sense that it be re-enriched (removing ²³⁸U), boosting it back up to **reactor grade 4-5%** ²³⁵U

However, rich in still-fissioning ²³⁵U & ²³⁸U products, spent fuel is **intensely radioactive** and rather than trying to move, and eventually ship away that fuel,

the accepted practice is to **keep it at the reactor site for at least a few years**during which decay of shorter-lived fission products reduces its radioactivity

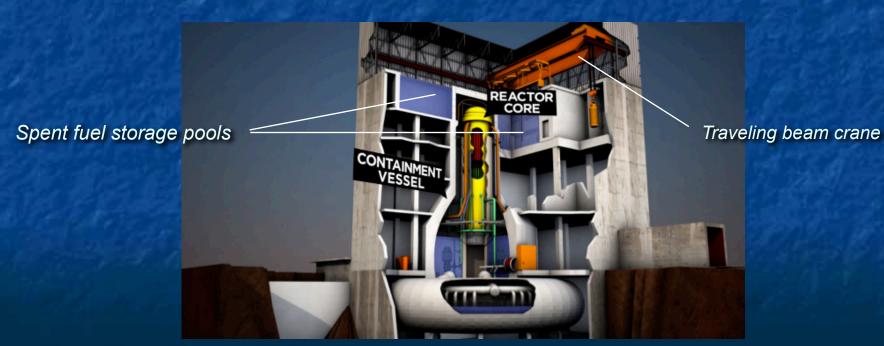
But to minimize its handling, and contain it while it IS STILL intensely radioactive, spent fuel is now generally stored IMMEDIATELY ADJACENT to the reactor

The amount of STORED spent fuel can easily exceed that INSIDE the reactor

Thereby doubling, tripling, or even quadrupling the TOTAL amount of fuel

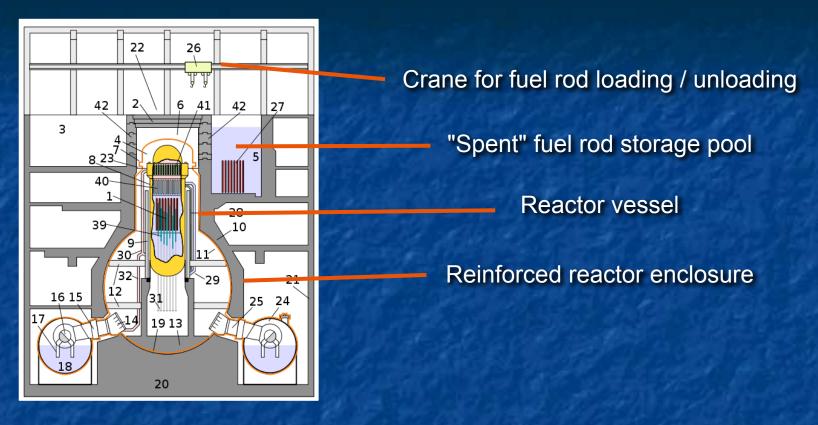
Further, because that "spent" fuel **is** still fissioning, it must also be cooled typically via immersion in nearby pools of cooled water

To get that spent fuel out of the reactor core and into those water pools quickly & safely in the GE-designed Fukushima reactor pools were placed **beside** the reactor's lid allowing for a simple lift from the core, short sideways move, descent into a pool



www.cnn.com/2012/02/17/us/us-nuclear-reactor-concerns/

Or diagrammatically:



The high position of storage pools DOES make them quicker and easier to reach

But they are already outside of the main reinforced reactor enclosure and,

above the reactor, they are susceptible to damage and cooling water loss

These three Fukushima design shortcomings set the stage for . . .

Fukushima design shortcoming #4 (shared by many/most reactors):

High temperature catalytic decomposition of H₂O by zirconium

Fuel rods hold enriched ²³⁵U inside **zirconium metal** alloy tubes because it's one of very few materials that can withstand full reactor core heat

At Fukushima Daini, operators had improvised an off-the-books way of cooling their 4 reactors

But the operators of the 4 Fukushima Daiichi reactors were less successful

The Fukushima Daiichi #1-3 reactors thus reached near 2000°C temperatures where Zirconium catalyzes steam/water decomposition: $2 H_2O \Rightarrow 2 H_2 + O_2$

Those gases accumulated until within 3 Daiichi reactors,

they reached explosive levels, found an ignition source, and chemically recombined:

 $2 H_2 + O_2 => 2 H_2O + large amount of energy (= explosion)$

Despite meltdowns, to that point **radiation had been confined** within the reactor buildings because the reactor's "containment structures" **had** still been doing their jobs!

But hydrogen + oxygen explosions now blew open those containment structures!



But these were NOT "nuclear explosions"

They were NOT even "nuclear fizzles"

These were classic chemical explosions: $2 H_2 + O_2 => 2 H_2O + Heat Energy$

And their energy release was **immensely less** than even the earliest nuclear bombs (even though, yes, it was fission heat that had driven zirconium catalytic splitting of H₂O)

Only then were large quantities of radioactive materials widely dispersed →
"DIRTY BOMB" = Bomb using conventional explosives to spread radioactive materials

Later insights from a 2015 PBS Nova investigative documentary: 1

Of the six Fukushima Daiichi reactor "units" only Units 1-3 had been in operation
As shown in preceding video, Unit 1 & Unit 3 were blown open by hydrogen explosions
But mysteriously:

Unit 2 did not explode

Because, it was discovered, its building was punctured by the adjacent Unit 1 explosion Which vented Unit 2's accumulated H₂ preventing its own explosion, but also allowing its release of deadly radioactive Cesium into the countryside

But Unit 4 did explode

Despite its being out of operation, undergoing fuel rod replacement

Ultimately explained by the fact that it shared a venting chimney with Unit 3

Which allowed enough of Unit 3's pre-explosion H₂

to leak into unit 4, setting the stage for its explosion

A hydrogen explosion also occurred at Three Mile Island (thirty two years earlier)

And high temperature zirconium catalysis of water was **also** identified as the cause.

even in the 1979 Presidential Commission Report about TMI

And once again, the hydrogen chemical explosion shifted the accident from a **contained meltdown** to an external **radiation release**

That is, the explosion moved a problem within a single reactor building into the beginnings of a large area environmental disaster

But fortunately, the TMI hydrogen + oxygen explosion was much, much smaller and the damage to the containment was proportionally reduced such that radiation leakage at TMI was minimal

And it took a 2nd go round (at Fukushima) to fully play out this disaster scenario

Producing this local damage:

Before:



https://en.wikipedia.org/wiki/ Fukushima_Daiichi_Nuclear_Power_Plant

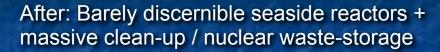
After:



https://isis-online.org/isis-reports/detail/new-march-18-satellite-image-of-fukushima-daiichi-nuclear-site-in-japan/37

As well as this much broader eventual transformation:

Before: Barely discernible seaside reactors + surrounding countryside:







Left: http://metro.co.uk/2011/03/14/pictures-japan-earthquake-aftermath-3053782/combination-photo-shows-satellite-images-of-fukushima-daiichi-nuclear-power-plant-in-japan-taken-by-the-geoeye-1-satellite-on-november-15-2009-l-and-on-march-11-2011-after-magnitude-8-9-earthquak/

Right: http://www.gettyimages.de/ereignis/fukushima-daiichi-nuclear-power-plant-five-years-after-meltdown-610095217#in-this-aerial-image-tokyo-electric-power-cos-fukushima-daiichi-on-picture-id515572706

Fukushima shortcoming #5: Major Operator Errors (as at TMI & Chernobyl)?


No!

Multiple studies concluded that the operators met or exceeded training expectations

But for me the commitment, indeed the heroism of Fukushima operators

was driven home by the 2015 PBS Nova investigative documentary:

Nuclear Meltdown Disaster



Which retold the Fukushima story based almost entirely on interviews with operators & experts on the ground at Fukushima as the disaster unfolded

That video HAD been available on U.S. Public Television (and via YouTube posted copies) but as of 2024 it can apparently only be viewed via this Amazon Prime link

(Which I urge you to do)

In the interim I have re-viewed that documentary and offer these highlights:

When **BOTH** grid power and emergency onsite backup power failed at Diaichi and Daini an event TEPCO never anticipated and for which they provided no operator training:

Operators ran up the hill to steal batteries from cars and trucks in the parking lots with which they jury-rigged power to instruments in the blacked out control rooms providing them with the first information about what was occurring inside the reactors

Which revealed the dire state of those reactors prompting operators at Daini (with less flooding) to venture out into the countryside to find and tap hoses into an abandoned water line

And, when they eventually found one remote building that had regained power:

They managed to have shipped in **five miles** of heavy duty electrical cable which would normally have taken a month to connect that building to the reactors but as a crew of 200 they managed haul it on their shoulders into place in a day

Which put them in a position to finally energize pumps to deliver water to the reactors but only after certain valves were opened, by hand, in reactor basements where radiation was at lethal levels, but into which they nevertheless ventured

And when asked by the film's interviewers how they could take such a risk, their response was:

By then none of them expected to even **survive** the disaster so in whatever time remained for them, why **not** do everything possible to save others?

My personal conclusions regarding the Fukushima disaster:

Fukushima's shortcomings were well known and alternatives or fixes were obvious (if not always easily affordable)

Specifically, regarding tsunami protection at beachfront nuclear reactor sites:

I can't believe much higher tsunami barriers would have strongly impacted overall cost

Nor I can believe that placing batteries & diesel electric generators **OUT** of basements

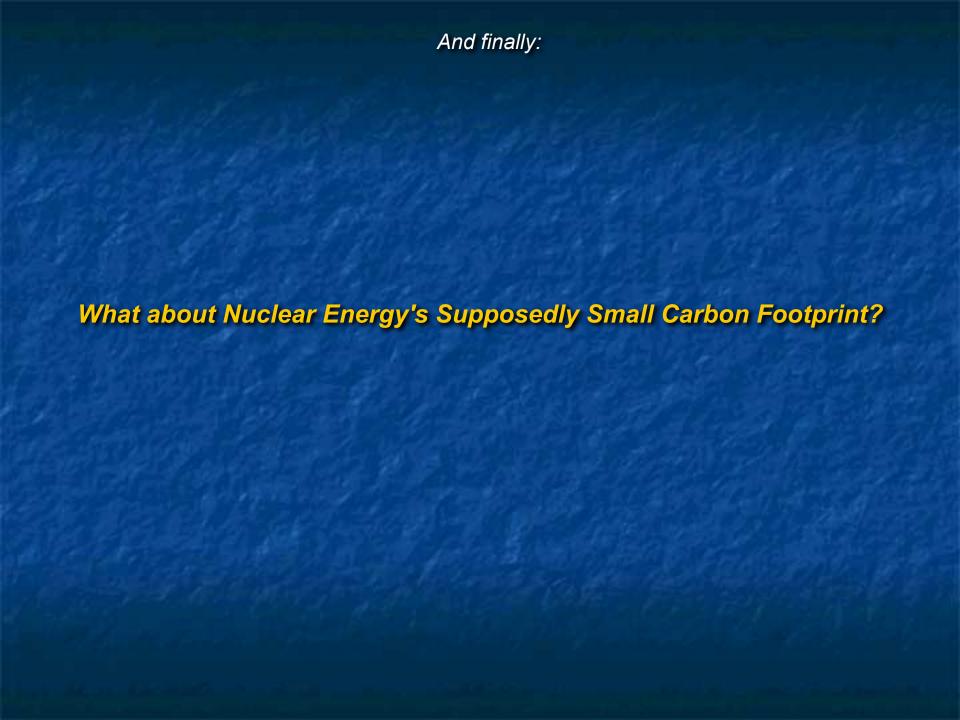
and **UP** the hill behind would have greatly impacted the Fukushima sites' overall cost

But why was a beachfront reactor site **even considered** when, for half a century,
Diablo Canyon reactors had been successfully water-cooled atop a 26 meter tall bluff?

Finally, while I acknowledge the difficulty of eliminating hydrogen-catalyzing fuel rods,
I found no more than a few isolated & sporadic research efforts **even targeting** that goal

All of which reenforces the TMI Presidential Commission Report's prophetic:

"As long as proposed improvements are carried out in a 'business as usual' atmosphere, fundamental changes necessitated by the accident (now accidents) . . . cannot be realized"



Which might seem an extreme change of topic

But given this note set's focus on arguments for not even considering a Nuclear Future, claims that Nuclear might NOT be a low Greenhouse Gas technology **are** relevant

Those claims parallel criticisms of Hydroelectric Energy, because both technologies make massive use of concrete (as incorporated in their dams & reactor complexes)

Which I first analyzed in my note set about **Hydroelectric Power** (pptx / pdf / key), but which I will here now slightly adapt to apply to reactors

(in the interest of keeping this note set about Nuclear largely self-contained)

Concrete: What is it?

Concrete consists of gravel ("aggregate") glued together with a cement

Portland cement is the most commonly used modern glue

It contains calcium silicates (e.g., Ca₃SiO₅ and Ca₂SiO₄) which,

when exposed to water, form hydrates that bind the gravel together ¹

The source of that Ca is naturally occurring limestone (CaCO₃)

Ca is liberated by heating the limestone at 1400-1600°C in **HUGE** rotating kilns: ²



1) Portland cement science: http://matse1.matse.illinois.edu/ concrete/prin.html

2) Photo: https://www.cemnet.com/ Articles/story/39950/acc-s-mega-kilnline-project.html

Concrete's Carbon Footprint:

The above process has a huge carbon footprint due to:

- Burning of carbon fossil fuels to produce the 1400-1600°C kiln temperatures
- The need to constantly heat those massive kilns, even when not in production
- The release of CO₂ that occurs as Ca is liberated from the limestone (CaCO₃)
- The 2024 EPA Inventory of US Greenhouse Gas Emissions & Sinks reported ¹ that 2022 U.S. Portland cement production produced a carbon footprint of:
 - **41.9** million metric tonnes CO₂ equivalent
- Annual U.S. Portland cement production that year was ~ 95 million tonnes 2 and thus:
 - 1 tonne of Portland cement => 0.44 tons of CO₂ equivalent released
- Concrete (aggregate + Portland cement) is ~ 11% Portland cement by weight 3 =>
 - 1 tonne of Concrete => 0.05 tonnes of CO_2 equivalent released OR
 - Concrete's Carbon Footprint = 0.05 tonnes CO₂ eq. / tonne Concrete

Using that to compute Nuclear's carbon footprint due to concrete:

- A "typical" nuclear plant requires "up to 350,000 cubic yards" of concrete ¹

 Which, given concrete's density ² of 1.9 tons/yd³ => 603,000 tonnes of concrete
- But, using that same concrete, the reactor then operates for at least 40 years, making the plant's time-averaged annual use of concrete **15,075 tonnes of concrete / yr**
- Which, using the previous page's result for carbon footprint from concrete's manufacture, $(15,075 \text{ tonnes of concrete} / \text{yr}) \times (0.05 \text{ tonnes CO}_2 \text{ eq.} / \text{tonne concrete})$ yields:

Nuclear plant carbon footprint = 754 tonnes CO₂ eq. / yr

Nuclear plants typically output of about 1.5 GW of electrical power, so footprint per power is $(754 \text{ tonnes } CO_2 \text{ eq. / yr }) / (1,500,000 \text{ kW})$

Nuclear power footprint = 0.0005 tonnes CO₂ eq. / kW-yr

Total U.S. electrical power is now $\sim \frac{1}{2}$ Tera-Watts of which Nuclear produces $19.7\% = 9.8 \times 10^7$ kW, with $(9.8 \times 10^7 \text{ kW}) \times (5 \times 10^{-4} \text{ tonnes CO}_2 \text{ eq. / kW-yr})$ then yielding:

Cumulative U.S. Nuclear power plant carbon footprint = 49,900 tonnes of CO_2 eq. / yr

Comparing that to Carbon Footprint of other U.S. Power Technologies

Using the "Where Do We Go from Here?" (pptx / pdf / key) note set's analyses:

Coal Plant Power: 0.001 metric tonne CO_2 eq. / kW-hr = 8.8 tonne CO_2 eq. / kW-yr

OCGT Gas Plant Power: 0.0007 metric tonne CO_2 eq. / kW-hr = **6.1 tonn**e CO_2 eq. / kW-yr

CCGT Gas Plant Power: 0.00045 metric tonne CO₂ eq. / kW-hr = **3.9 tonne** CO₂ eq. / kW-yr

All hugely larger than Nuclear Power at 0.0005 tonne CO₂ eq. / kW-yr

In 2016 Coal Power Plants provided 30.4% of U.S. power => 1.52 x 108 kW

Carbon footprint = $(1.52 \times 10^8 \text{ kW}) \times (8.8 \text{ tonne/kW-yr}) = 1.3 \times 10^9 \text{ tonnes CO}_2/\text{ yr}$

= 26,000 times the cumulative Nuclear Plant carbon footprint

In 2016 Natural Gas Power Plants provided 33.8% of U.S. power => 1.69 x 108 kW

Which, if it were produced using half OCGT and half CCGT, would represent

Carbon footprint = $(1.69 \times 10^8 \text{ kW}) \times (5.0 \text{ tonne/kW-yr}) = 8.5 \times 10^8 \text{ tonnes CO}_2/\text{ yr}$

= 17,000 times the cumulative Nuclear Plant carbon footprint

Nuclear Power's CO₂ footprint is MINISCULE compared to fossil fuel power!

My personal takeaways?

As I stated in my opening, I too am uneasy about nuclear power

But in the face of accelerating of global warming,

and our still meager reductions in Greenhouse Gas emissions,

I wondered if low-emission Nuclear (as I just verified) might be an acceptable answer

I've now provided information & sources upon which you can reach your own conclusions

But, for myself, I am still uneasy:

Three Mile Island and Chernobyl seem like accidents that were just waiting to happen

Fukushima would never have happened if reactors were uphill just 100 meters to the west

Possibly encouraging, had their actual siting not been such an obviously terrible decision

on the part of the plants' owners, designers and government regulators

My plan is to now search for nuclear reactor designs that would not only passively shut down, but do so in ways that are almost certainly both idiot-proof and natural-disaster-proof And looking farther forward, for reactors producing radically less long-lived radioactive waste

I'll write up what I discover - Keep checking my WeCanFigureThisOut <u>Energy Webpage</u>

John C. Bean - Summer 2024

Credits / Acknowledgements

Some materials used in this class were developed under a National Science Foundation "Research Initiation Grant in Engineering Education" (RIGEE).

Other materials, including the "Virtual Lab" science education website, were developed under even earlier NSF "Course, Curriculum and Laboratory Improvement" (CCLI) and "Nanoscience Undergraduate Education" (NUE) awards.

This set of notes was authored by John C. Bean who also created all figures not explicitly credited above.

Copyright John C. Bean

(However, permission is granted for use by individual instructors in non-profit academic institutions)